PINNACLE

FIBERGLASS PLATFORM LADDER



SERIES FXP1800HD

七袋 CHEE FATT

FXP1806HD

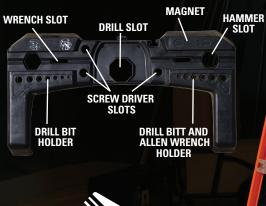
375 LBS LOAD CAPACITY

(Includes weight of user plus materials)

THE ONLY LADDER THAT PUTS EVERYTHING WITHIN REACH.

When you're on the job and productivity is a priority, Pinnacle is the only ladder you can trust to get more done in less time. Featuring our ultra-convenient, non-conductive ProTop™ molded ladder design, a platform that's practically a studio apartment, and a load capacity that can handle almost 100 more pounds than the 1700 series, Pinnacle takes you to the peak of performance.

OUR COMPETITORS AIN'T GOT NOTHING ON THIS PROTOP






BECAUSE WORK AIN'T PLAY.

WAIST-HIGH HANDRAIL

AT TOOL BELT HEIGHT FOR ADDED COMFORT



19% LARGER PLATFORM

vs. other leading ladders

WORK FACING MULTIPLE DIRFCTIONS

It is not recommended that worker face ladder steps while on platform

NOW AVAILABLE WITH CASTERS Add suffix -4C

to your order









W: www.cheefatt.com E: marketing@cheefatt.com

T:+65 6294 2066



● ProTop™

Holds every tool in your toolbox at the right height for easy access. Heat transfer top displays the duty rating and is scratch and UV resistant.



2 Larger Platform

Spacious platform allows for secure work and comfortable movement.



3 Waist High Handrail

36" heavy-duty handrail runs from platform to peak providing a secure 3-sided barrier.



4 Raptor Boot

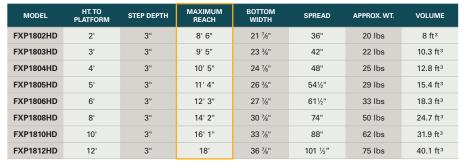
Polypropylene copolymer upper boot and thick, non-marring thermoplastic elastomer tread deliver maximum protection for your ladder and its cargo.



5 SHOX™

Advanced impact absorption system offers superior protection against damage.







LOUISVILLE LADDER.COM 1.800.666.2811







